



# **Swiss Harmony**

Real-world fuel economy test of CarTuner on passenger car

Nick Molden
3 December 2015

#### **Executive summary**



- Increase in fuel economy of 3.9% on the combined cycle statistically significant
- Strongest effect seen in urban operation, up 4.6% on average statistically significant
- The extra-urban results showed smaller uplifts with lower significance, but still a
  positive result
- Consequently, there is a 3.7% reduction in carbon dioxide statistically significant
- Carbon monoxide down 38% statistically significant
- Positive result on this vehicle, which is a high selling model
- Further testing would be required to make general claims across the vehicle fleet



## **OBJECTIVE**

#### Objective



- To assess the fuel economy benefits of Swiss Harmony's CarTuner product on a single EU type approved passenger car
- To determine the effect on CO<sub>2</sub> greenhouse gas emissions
- To determine the effect on CO pollutant emissions





## **METHOD**

## Test plan



- Location: Bruntingthorpe Proving Ground, Leicestershire, UK
- Dates: 23 to 24 November 2015
- Receive and inspect vehicle
- Create tailpipe connection
- First test
- CarTuner installation
- Second test
- Restore tailpipe and return

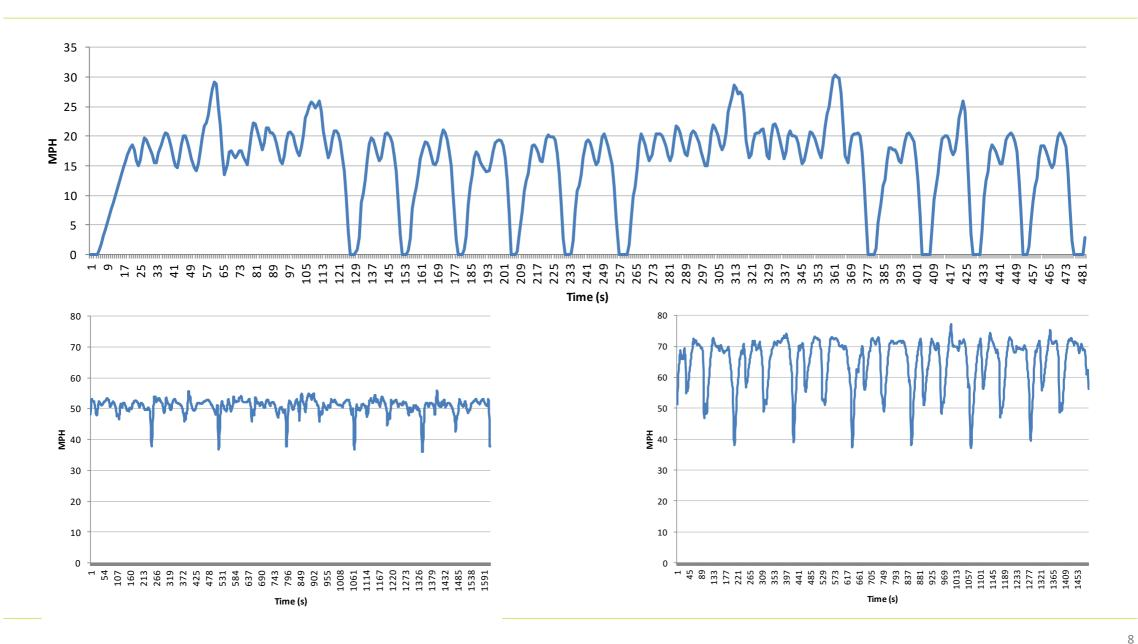
#### Test protocol



- Warm up cycle
- Test cycle:
  - 3.5 km urban cycle at average speed of 22 kph
  - 6.1 km rural cycle at average speed of 78 kph
  - 6.1 km motorway cycle at average speed of 104 kph
- Repeat complete cycle multiple times during each test
- Match climatic conditions for first and second tests as closely as possible

## Test cycle





#### Data capture



- CO<sub>2</sub> and CO from gas analyser (NDIR)
- NO and NO<sub>x</sub> from gas analyser (NDUV)
- Hydrocarbons from gas analyser (FID)
- MPG derived using carbon balance method
- Speed and altitude from GPS
- Temperature, humidity and pressure from independent weather station
- Engine data via CANBUS
- Time aligned

#### **Analysis**



- Each test phase broken down into multiple sub-samples
  - To prove repeatability
  - Mean and standard deviation of sub-samples calculated
  - Outliers eliminated
- Any weather-affected repeats removed
  - Initial rural and motorway repeats after installation discarded
- Fuel economy results normalised to reference cycle
- "Comparison of means" method used to assess whether statistically significant change after installation
  - 1-tailed test as only testing for improvement
- Combined cycle made up of weighted average of urban (50%), rural (25%) and motorway (25%)



## **VEHICLE**

#### Vehicle: FE14 ZTF



- Vauxhall Insignia
- CDTi Elite Nav
- Hatchback
- Diesel
- Year of manufacture: 2014
- Engine size: 1956cc
- Official CO<sub>2</sub> emissions: 140 g/km
- 2 wheel drive
- 6-speed automatic
- Miles on odometer: 34547 at start





## **EQUIPMENT**

#### Equipment



- Laboratory-grade equipment
  - Precision of 2-3%
- Portable Emissions Measurement System connects to tailpipe
  - Captures emissions for CO<sub>2</sub>, CO, NO,
     NO<sub>2</sub>, total hydrocarbons
  - At 1 Hertz
- Air temperature, pressure, humidity
- GPS for speed and altitude
- Engine data via CANBUS
- Weights approximately 95kg if running with auxiliary batteries



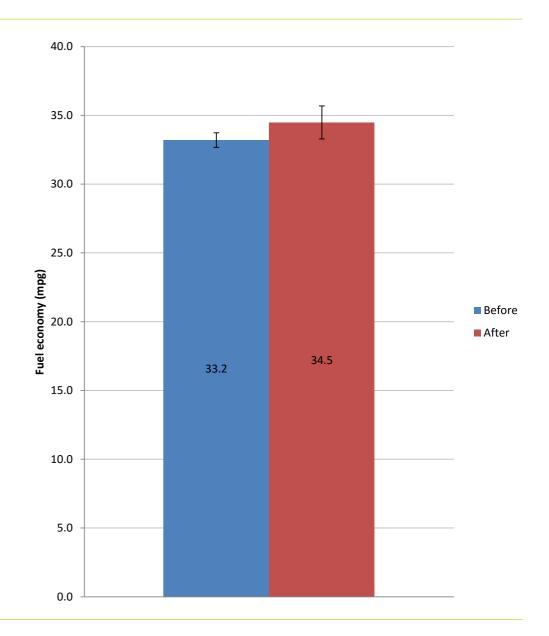


## **RESULTS**

#### Fuel economy results



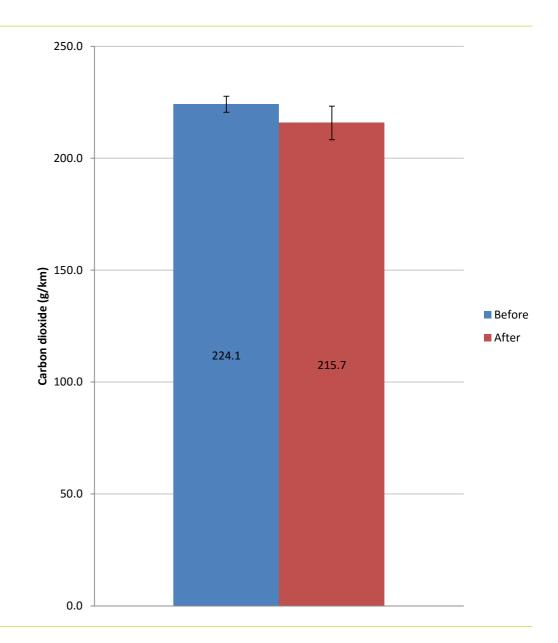
- > 3.9% improvement in fuel economy over combined cycle (chart)
  - Significant @95%
- > 4.6% up in urban
  - Significant @95%
- > 3.5% up in rural
  - Significant @90%
- > 2.2% up in motorway
  - Not significant



#### Carbon dioxide results



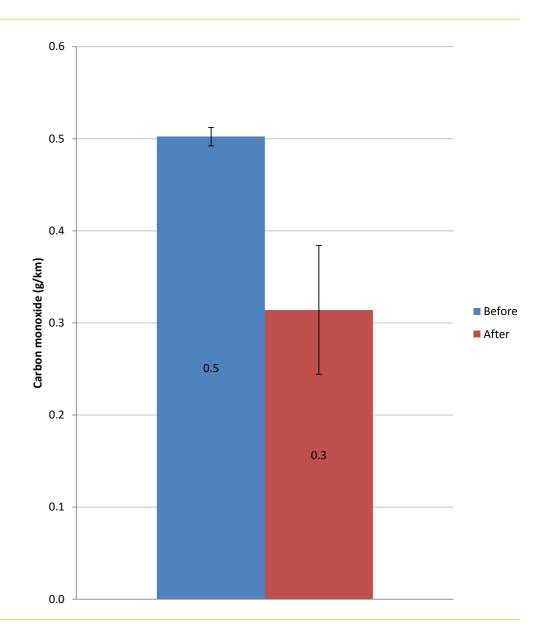
- > 3.7% reduction in CO<sub>2</sub> over combined cycle (chart)
  - Significant @95%
- > 4.4% down in urban
  - Significant @95%
- > 3.4% down in rural
  - Significant @90%
- > 2.2% down in motorway
  - Not significant



#### Carbon monoxide results



- > 38% reduction in CO over combined cycle (chart)
  - Significant @95%
- > 38% down in urban
  - Significant @95%
- > 40% down in rural
  - Significant @99%
- > 33% down in motorway
  - Significant @90%





Nick Molden, Chief Executive Officer nick@emissionsanalytics.com

+44 (0) 20 7193 0489

+44 (0) 7765 105902